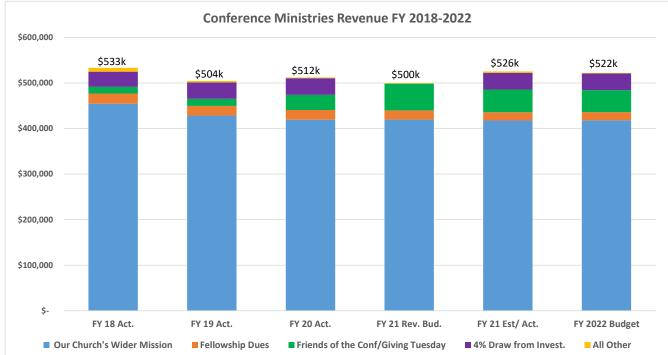


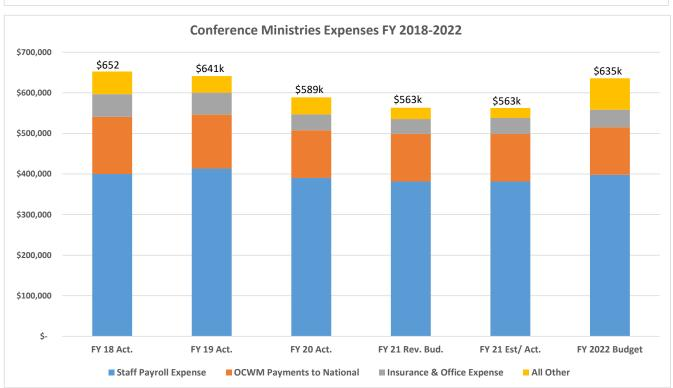
Annual Meeting 2021

FY 22 Budgets & Financial Reports-Post AM Pacific Northwest Conference of the United Church of Christ

Table of Contents

FY2022 Budget Summaries
Conference Ministries Budget Post AM2
N-Sid-Sen Camp Budget
Pilgrim Firs Camp Budget
Capital Budgets
FY 2022 Budget Details
Conference Ministries Budget Detail Post AM
N-Sid-Sen Camp Budget Detail
N-Sid-Sen Camp Budget Detail
Various Other Financial Statements
Profit & Loss – All Funds As of Feb 2021 12
Balance Sheet - All Funds As of Feb 2021 13
Net Assets – All Funds As of Feb 202114-15

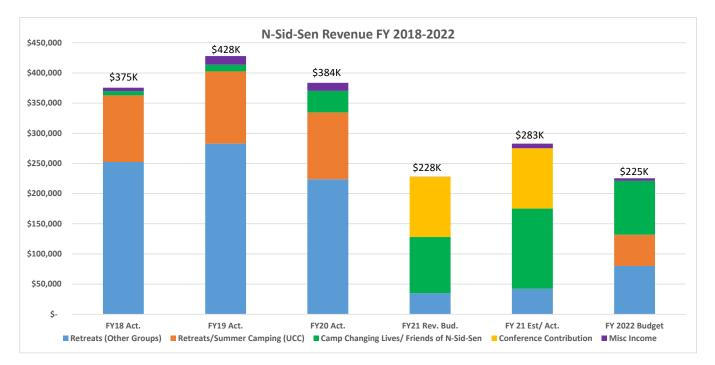


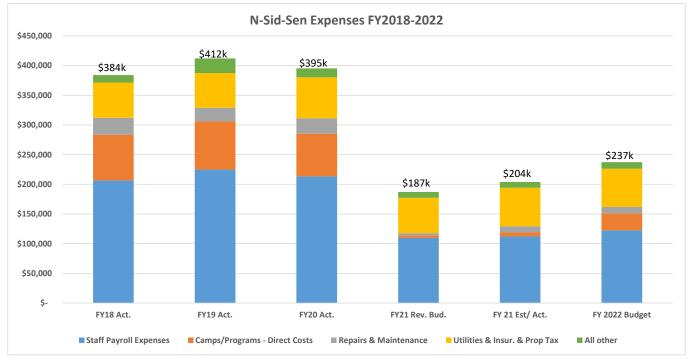


Assumptions

- OCWM dollars are budgeted at approximately the same levels as FY2021. Also 28% of OCWM will continue to be sent to National.
- A 2% COLA increase has been budgeted for FY22 for all employees.
- Employee health insurance is budgeted to increase 5% in Jan 2021 and Jan 2022 based on Pension Board rates
- Practice of limited employee travel will continue in FY 2022.
- Property insurance increased 38% in Jan 2021 reflecting premium increases from the UCC Insurance Board. Smaller increase budgeted for Jan 2022.
- \$52,000 has been budgeted in FY22 for an advisory committee on racism reflecting the conference focus on this.
- \$5,500 has been estimated for General Synod between FY21 and FY22.
- \$8,000 has been budgeted for Faith Action Network, the same as was donated in FY 2020.
- \$4,000 is budgeted for financial audit reserve. Actual audit is projected sometime in late calendar 2022.
- United News is budgeted for 4 issues total cost \$4,800
- Approximately \$63k will be required from Pentecost Fund & other Reserves (above 4% draw) to fund Conference deficit.

FY 2022 Budget N-Sid-Sen

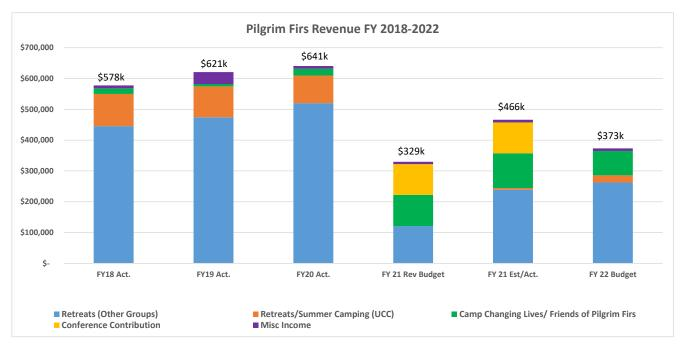


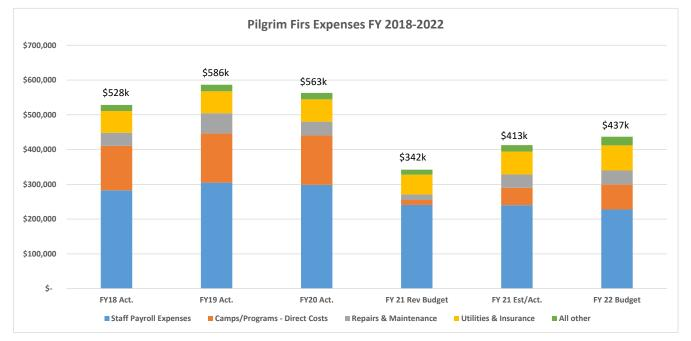


Assumptions

- A 2% COLA increase has been budgeted for FY22 for all employees.
- Employee health insurance is budgeted to increase 5% in Jan 2021 and Jan 2022 based on Pension Board rates
- Practice of limited employee travel will continue in FY 2022.
- Property insurance increased 38% in Jan 2021 reflecting premium increases from the UCC Insurance Board. Smaller increase budgeted for Jan 2022.
- Assumption for this budget is that N-Sid Sen will cease being a Families at Camp only in May 2021 and will resume limited "normal" operations in summer 2021.
- Another Camp donation appeal is budgeted for FY 2022. Donations are projected at \$75,000 for N-Sid-Sen.
- New hires needed for camps will be hourly only with limited benefits until operations stabilize.
- \$100,000 Changing Lives pledged to N-Sid-Sen is forecast to be distributed in May FY21. N-Sid-Sen is projected to use \$21k of that cash in FY21 and \$12k of that cash in FY 22. The remainder will be held in reserve should losses exceed budget.







Assumptions

- A 2% COLA increase has been budgeted for FY22 for all employees.
- Employee health insurance is budgeted to increase 5% in Jan 2021 and Jan 2022 based on Pension Board rates
- Practice of limited employee travel will continue in FY 2022.
- Property insurance increased 38% in Jan 2021 reflecting premium increases from the UCC Insurance Board. Smaller increase budgeted for Jan 2022.
- Assumption for this budget is that Pilgrim Firs will cease being a COVID recovery center in May 2021 and will resume limited "normal" operations in summer 2021.
- Another Camp donation appeal is budgeted in FY 2022. Donations are projected at \$75,000 for Pilgrim Firs.
- New hires needed for camps will be hourly only with limited benefits until operations stabilize.
- \$100,000 Changing Lives pledged to Pilgrim Firs is forecast to be distributed in May FY21. Pilgrim Firs is projected to use \$46k of that cash in FY21 and the remainder in FY 22 to cover losses.
- FY 2022 budget assumes Wade will take his sabbatical in Jan-Feb 2022. A budget of \$10k has been proposed for coverage.

FY2022 PROPOSED CAPITAL BUDGETS

PILGRIM FIRS CAMP & CONF. CTR.

Generators	\$ 14,000
Electric Gator	\$ 10,000
Cabin Window Screens	\$ 7,500
Madson Lodge - portable room divider	\$ 10,000
Total F22 Capital Budget Pilgrim Firs	\$ 41,500
CAMP N-SID SEN	
Cabin Replacement (excl. ins. prcds.)	\$ 11,000
Paint Sleeping Lodge interiors	\$ 3,000
Replaces Boat Barn	\$ 18,000
Upgrade Cabins 1-6	\$ 5,000
Total F22 Capital Budget N-Sid-Sen	\$ 37,000

As recommended by the PNC Board of Directors, proposed motion:

- To accept the financial reports as presented
- To accept the proposed 2021-2022 budgets as presented of
 - Conference Ministries: \$585,943
 - Camp N-Sid-Sen: \$237,416 and
 - Pilgrim Firs Camp and Conference Ctr: \$436,795
- To accept the proposed capital budgets of
 - Pilgrim Firs Camp & Conference Ctr: \$241,500
 - Camp N-Sid-Sen: \$37,000

Pacific Northwest Conference Conference Ministries Post AM FY22 Budget

Conference Ministries	FY 2022 Budget	FY 21 Est/ Actuals	FY 21 Revised Budget	FY 20 Actuals	FY 19 Actuals
Income					
5120 · Churches - OCWM	417,692	417,320	419,250	419.250	428,493
5130 · Individual OCWM	320	351	320	220	230
Total 5100 · Our Church's Wider Mission	418,012	417,671	419,570	419,470	428,723
5201 · Friends of the Conference	23,095	23,181	18,605	33,247	15,634
5250 · Giving Tuesday	25,000	26,747	40,000	0	0
5300 · Fellowship Dues	18,274	18,145	20,468	21,267	21,051
5800 · Miscellaneous Income	500	1,516	497	800	3,042
5901 · Interest Income	526	1,599	676	675	156
Total Income	485,407	488,859	499,816	475,459	468,606
Expense					
7100 · Salaries & Wages					
7120 · Clergy Compensation	185,149	181,295	180,036	180,041	174,288
7125 - Conference Office staff	100,046	98,224	97,473	96,199	74,907
7160 · Contract Labor	0	0	0	0	23,880
Total 7100 · Salaries & Wages	285,195	279,519	277,509	276,240	273,075
7200 · Employee Benefits & Payroll Tax					
7210 · Employee Retirement & Pension	34,068	33,400	33,396	33,400	32,336
7230 · Employee Insurance	41,725	39,784	40,262	40,030	39,303
7310 · Payroll Taxes	20,176	19,754	20,846	19,544	17,813
7315 · Workers' Comp (ID)/L & I (WA)	2,426	2,121	2,203	2,482	1,148
Total 7200 · Employee Benefits & Payroll	98,395	95,059	96,707	95,456	90,600
7400T · Travel, Lodging & Other					00
7400 · Staff Travel, Lodging & Other	300	0	300	286	2,772
7401 · Staff Travel - Mike	3,000	300	500	5,756	25,920
7402 · Staff Travel - Courtney	3,000	379	229	5,164	10,060
7425 · Staff Meals 7426 · Staff Meals - Mike	0	0	0	87	31
	500 500	0 0	150 150	609 849	2,300
7427 · Staff Meals - Courtney 7430 · Continuing Education & Develop	1,000	1,252	520	049	1,171 735
7436 · Vehicle Gas/Oil - Mike	350	300	350	689	1,713
7437 · Vehicle Gas/Oil - Courtney	350	171	350	499	1,143
7438 · Vehicle Insurance - Mike	2,352	2,098	2,100	2,194	2,019
7439 · Vehicle Insurance - Courtney	1,739	1,558	1,550	1,638	1,498
7440 · Vehicle R & M - Mike	500	681	935	33	559
7441 · Vehicle R & M - Courtney	500	250	200	15	157
7450 · Food Cost - Meetings	500	0	0	680	0
Total 7400T · Travel, Lodging & Other	14,591	6,989	7,334	18,499	50,078
Total 7000 · Staff Payroll Expenses	398,180	381,567	381,550	390,195	413,753
7810 · Leadership Committees					
7820 · Board of Directors	1,500	0	1,000	1,634	434
7831 · Committee on Ministry	3,000	2,500	2,500	1,553	4,881
7832 · Church Development Committee	500	0	0	90	1,968
7835 · Stewardship Committee	500	0	0	279	163
7836 · Stewardship Campaign Exp	1,000	888	0	0	0
7837 · Advisory Committee on Racism	52,000	2,000	2,000	0	0
7838 · Global Ministry Committee	0	0	0	0	164
7841 · Leadership Gathering	0	0	0	0	637
7851 · EMC Adult Spiritual Formation	0	0	0	0	35
7853 · EMC Youth & Young Adults	0	0	0	0	617

Pacific Northwest Conference Conference Ministries Post AM FY22 Budget

Conference Ministries	FY 2022 Budget	FY 21 Est/ Actuals	FY 21 Revised Budget	FY 20 Actuals	FY 19 Actuals
7890 · General Synod Delegates	1,000	4,500	6,500	12,397	180
Total 7800 · Leadership Support	59,500	9,888	12,000	15,953	9,079
7900 · Mission Support	,		,	,	,
6150 · OCWM Payments to National	117,043	116,963	117,340	117,439	132,512
6152 · Other Payments to National	1,000	0	1,000	10,514	0
7922 · Young Adult Service Corp	0	0	0	0	12,000
7925 · Faith Action Network	8,000	6,000	6,000	8,000	9,000
7930 · Pacific School of Religion	0	0	0	0	1,000
7935 · Pacific University	0	0	0	0	750
7937 · Common Ministry at WSU	0	0	0	0	750
7940 · Seattle University - STM	0	0	0	0	1,000
7950 · Memorials/Gifts/Grants	0	0	0	0	190
7990 · Other Program Support	0	0	0	1,080	420
Total 7900 · Mission Support	126,043	122,963	124,340	137,033	157,622
8000 · Administrative Expenses	120,040	122,000	124,040	107,000	107,022
8100 · Office Operating Expenses					
8110 · Rent-Conference Office	9,000	9,000	9,000	9,050	22,284
8121 · Office Supplies/Software- Mike	900	951	497	1,665	22,204
8122 · Office SuppleS/Software Mike	600	573	497 559		295 160
				1,382	
8120 · Office Supplies & Software - Othe	1,500	1,834	2,130	1,829	5,874
8130 · Telephone & Internet	5,400	3,885	3,465	3,998	6,289
8140 · Postage & Shipping	750	468	561	941	1,674
Total 8100 · Office Operating Expenses	18,150	16,711	16,212	18,865	36,576
8200 · Professional Fees					
8200 Professional Fees- Other	150	0	150	1,712	203
8220 Financial Audit	4,000	4,000	4,000	0	0
8240 · United Church News Editor	4,800	4,800	4,800	4,800	6,448
Total 8200 · Professional Fees	8,950	8,800	8,950	6,512	6,651
8300 · Vehicle Depr					
8505 · Help Wanted Advertising	0	0	0	0	480
8515 · Insurance (Property & Liab)	17,020	14,484	13,522	12,218	12,139
8525 · Licenses & Permits	0	0	190	0	0
8530 · Membershp Fees	3,700	3,283	3,283	3,682	1,612
8535 - Bank Charges & Payroll Fees	3,700	4,301	3,029	3,774	3,161
8590 · Miscellaneous Expense	700	737	400	765	265
Total 8500 · Other Operating Expenses	25,120	22,805	20,424	20,439	17,657
Total 8000 · Administrative Expenses	52,220	48,316	45,586	45,816	60,884
Total Expense	635,943	562,734	563,476	588,997	641,338
Net Ordinary Income (Loss) excl. depre	(150,536)	(73,875)	(63,660)	(113,538)	(172,732)
Other Income/Expense Other Income					
9000 · Transfers From Other Funds					
9010 · From Church Development/Renewal	50,004	50,004	50,004	50,004	49,999
9015 · From Pentecost Fund	43,732	43,251	13,656	69,830	69,100
9025 · To/From Conf Reserves	0	(26,180)	(6,800)	(13,163)	46,770
9030 · From Other Funds	56,800	6,800	6,800	6,867	6,863
9031 · Conf Subsidy for Acct Svcs	(24,000)	(24,000)	(24,000)	(24,000)	0,000
9585 · Acct Svcs Chg	(24,000) 24,000	(24,000) 24,000	24,000)	(24,000) 24,000	0
Net Other Income	150,536	73,875	63,660	113,538	172,732
					0
Net Income excl. depreciation	(0)	0	0	0	

Pacific Northwest Conference of the United Church of Christ N-Sid-Sen FY22 Budget

N-Sid-Sen P & L	FY 2022 Budget	FY 21 Est/ Actuals	FY21 Revised Budget	FY20 Actuals	FY19 Actuals
Income					
4120 · Summer Camping	42,800	0	0	79,434	85,223
4130 · Retreats (UCC)	9,000	0	0	31,268	34,471
4140 · Retreats (Other Groups)	80,020	42,332	34,924	223,840	282,795
4150 · Sale of Goods/Services	4,167	1,061	151	5,011	3,528
4195 · Timber Sales	0	6,663	0	8,188	10,839
5200 · Contributions	14,350	13,484	0	13,358	11,095
5204 · Camp Campaign	75,000	119,280	93,091	22,477	,
5800 · Miscellaneous Income	0	0	0	20	60
Total Income	225,337	182,820	128,166	383,596	428,011
Expense		·			
7100 · Salaries & Wages					
7140 · Camp Management	57,185	57,625	56,064	56,064	54,272
7145 · Camp Staff-Sal	0	11,328	11,327	60,520	64,620
7145 · Camp Staff- Hrly	30,688	4,488	0	17,088	24,862
7160 · Camp Contract Labor	0	0	0	17,295	8,426
Total 7100 · Salaries & Wages	87,873	73,441	67,391	150,967	152,180
7200 · Employee Benefits & Payroll Tax	,	,	,	,	,
7210 · Employee Retirement & Pension	7,284	7,310	7,284	7,596	16,272
7230 · Employee Insurance	12,199	21,223	21,152	34,408	29,122
7310 · Payroll Taxes	6,722	5,574	5,151	10,234	11,272
7315 · Workers' Compensation	6,032	3,916	6,538	5,873	5,639
Total 7200 · Employee Benefits & Pyrl Tax	32,237	38,023	40,125	58,111	62,305
7400 · Staff Travel, Meals & Other Exp	02,201	00,020	10,120	00,111	02,000
7425 · Staff Meals	450	107	500	446	914
7430 · Continuing Education	100	0	85	45	1,985
7435 · Vehicle Gas/Oil	1,469	477	1,619	2,139	4,067
7400 · Staff Travel, Meals & Other Exp	300	50	0	1,750	3,409
Total 7400 · Staff Travel, Meals & Other Exp	2,319	634	2,204	4,380	10,375
Total 7000 · Staff Payroll Expenses	122,429	112,098	109,720	213,457	224,860
7600 · Camps/Programs - Direct Costs					
7620 · Food Costs - Camps/Programs	18,146	1,644	639	43,191	55,475
7630 · Operating Supplies	2,084	322	91	4,683	9,538
7640 · T-Shirt/Materials Purchase Cost	2,000	0	0	6,914	3,026
7650 · Program Costs/Supplies	1,000	645	0	1,890	370
7660 · Program Professional Fees	0	2,250	2,250	0	0
7670 · Sales Tax Expense	5,439	1,935	851	15,226	12,614
Total 7600 · Camps/Programs - Direct Costs	28,669	6,796	3,831	71,904	81,023
7700 · Repairs & Maintenance					
7711 · Facility repair & maint.	8,000	5,397	802	16,772	13,548
7712 · Equipment repair & maint.	1,200	1,351	220	1,956	4,859
7713 · Vehicles repair & maint.	1,000	2,539	2,450	942	1,518
7714 · Small Tools/Eqmt/Furnishings	350	342	191	464	394
7716 · Water Testing Fees	350	905	530	600	200
7715 · Forestry Work	0	0	0	5,209	2,800
Total 7700 · Repairs & Maintenance	10,900	10,534	4,193	25,943	23,319
7720 · Utilities					
7721 · Gas, Oil, Propane	4,932	4,902	4,632	5,860	7,447
7722 · Water, Sewer, Garbage	1,500	1,547	1,360	3,990	1,458
7723 · Electric	16,619	15,387	11,619	20,558	24,996
Total 7720 · Utilities	23,051	21,836	17,611	30,408	33,901

Pacific Northwest Conference of the United Church of Christ N-Sid-Sen FY22 Budget

	-	FY 21 Est/	FY21 Revised		
<u>N-Sid-Sen P & L</u>	FY 2022 Budget	Actuals	Budget	FY20 Actuals	FY19 Actuals
8000 · Administrative Expenses					
8100 · Office Operating Expenses					
8120 · Office Supplies	578	805	398	513	202
8130 · Telephone & Internet	4,138	4,153	3,688	3,970	3,691
8140 · Postage & Shipping	346	348	346	226	217
8150 · Equipment Leasing	1,692	1,743	1,692	1,834	3,266
8160 · Copies Expense	106	49	106	211	28
Total 8100 · Office Operating Expenses	6,860	7,098	6,230	6,754	7,404
8200 · Professional Fees					
8210 · Legal Services	0	0	0	2,774	6,994
Total 8200 · Professional Fees	0	0	0	2,774	6,994
8500 · Other Operating Expenses					
8510 · Advertising & Promotion	500	0	300	1,030	3,518
8515 · Insurance (Property & Liab)	33,434	29,272	28,572	24,959	24,318
8525 · Licenses & Permits	457	252	657	463	1,608
8530 · Membershp Fees	899	899	699	535	335
8535 · Bank Charges & Payroll Fees	1,884	1,314	1,884	2,993	4,602
8540 · Property Tax	7,861	13,710	13,476	13,710	0
8590 · Miscellaneous Expense	472	196	0	397	162
Total 8500 · Other Operating Expenses	45,507	45,643	45,588	44,087	34,543
Total 8000 · Administrative Expenses	52,367	52,741	51,818	53,615	48,941
Total Expense	237,417	204,005	187,173	395,327	412,044
Net Ordinary Income excl. depreciation	-12,080	-21,185	-59,007	-11,731	15,967
Other Income/Expense					
Other Income					
9015 · From Pentecost Fund		100,000	100,000		
9030 · From Other Funds (conf support)	12,000	12,000	12,000	12,000	0
9530 · To Other Funds	0	0	0	3,291	0
9585 · To Other Funds (acct chg from conf)	-12,000	(12,000)	(12,000)	(12,000)	0
9590 · To/From Internal Funds (cap ex reserve)	12,080	(78,815)	(40,993)	8,440	(15,967)
Total Other Income/Expense	12,080	21.185	59,007	11,731	(15,967)
Net Income excluding depreciation	0	0	0	(0)	0
Capital Expenditures					
Replace Boat Barn	18,000				
Paint Sleeping Lodge interiors	3,000				
Cabin Replacement (20k covered by ins)	11,000				
Upgrade cabins 1-6	5,000				
New Mule Plow	0,000	11,757			
Tankless Water Heaters		,, 57		11,248	
New well				57,308	1,575
Fire Hydrants				57,500	8,380
Total Capital Expenditures	37,000	11,757	0	68,556	9,955
·····		,,,,,	0	55,550	5,555

Pacific Northwest Conference of the United Church of Christ Pilgrim Firs FY22 Budget

-					
		FY 21	FY 21 Rev Budget -12		
Pilgrim Firs P & L	FY 22 Budget	Est/Actual	months	FY20 Actuals	FY19 Actuals
Income					
4100 · Camp Fees					
4120 · Summer Camping	1,000	0	0	4,694	21,154
4130 · Retreats (UCC)	21,925	0	0	85,128	79,305
4140 · Retreats (Other Groups)	262,575	244,210	121,183	520,161	474,145
4150 · Sale of Goods/Services	900	0	0	824	212
4190 · Other Operating Income	7,200	7,200	7,200	7,200	7,200
5200 · Friends of PF Contributions	4,200	10,406	3,645	18,407	7,557
5204 - CLCT	75,000	102,774	97,383	3,600	0
5800 · Miscellaneous Income	600	1,706	74	722	31,447
Total Income	373,400	366,296	229,485	640,736	621,020
Expense					
7100 · Salaries & Wages					
7140 · Camp Management	61,249	61,548	60,048	60,048	58,125
7145 · Camp Staff-Sal	38,142	49,987	72,960	74,224	103,598
7145 · Camp Staff- Hrly	44,400	44,269	15,885	63,488	42,881
7160 · Contract Labor	2,400	810	0	0	0
Total 7100 · Salaries & Wages	146,191	156,614	148,893	197,760	204,604
7200 · Employee Benefits & Payroll Ta	ax				
7210 · Employee Retirement & Pen	20,123	21,256	23,774	24,970	29,075
7230 · Employee Insurance	43,730	44,666	48,112	45,998	39,100
7310 · Payroll Taxes	11,000	11,917	11,390	15,140	15,655
7315 · Workers' Compensation	3,592	3,525	3,420	5,105	5,123
Total 7200 · Employee Benefits & Pay	78,445	81,364	86,696	91,213	88,953
7400 · Staff Travel, Meals & Other Exp)				
7425 · Staff Meals	1,076	1,045	576	3,231	3,515
7430 · Continuing Education	97	97	97	1,069	2,945
7435 · Vehicle Gas/Oil	1,701	942	1,700	2,125	2,093
7400 · Staff Travel, Meals & Other	0	-18	2,700	3,236	2,706
Total 7400 · Staff Travel, Meals & Oth	2,874	2,066	5,073	9,661	11,259
Total 7000 · Staff Payroll Expenses	227,509	240,045	240,662	298,634	304,816
7600 · Camps/Programs - Direct Costs					
7620 · Food Costs - Camps/Programs	57,080	41,011	9,013	119,139	110,944
7630 · Operating Supplies	8,562	6,593	2,197	15,466	19,268
7640 · T-Shirt/Materials Purchase Cos	2,000	0	0	4,083	4,659
7650 · Program Costs/Supplies	2,854	29	673	3,316	6,288
7660 · Program Professional Fees	1,250	2,250	2,250	150	185
Total 7600 · Camps/Programs - Direct C	71,746	49,883	14,133	142,154	141,344
7700 · Repairs & Maintenance					
7711 · Facility repair & maint.	30,200	31,779	14,168	31,158	42,545
7712 · Equipment repair & maint.	7,200	4,787	796	7,054	6,353
7713 · Vehicles repair & maint.	2,500	624	156	976	5,959
7716 Water Testing Fees	406	250	406	356	932
7714 · Small Tools/Eqmt/Furnishin	300	1,007	300	98	2,385
Total 7700 · Repairs & Maintenance	40,606	38,447	15,826	39,642	58,174
7720 · Utilities	-,	-,	-,	-,	-,
7721 · Gas, Oil, Propane	2,028	1,924	2,032	2,277	1,982
7722 · Water, Sewer, Garbage	7,513	5,421	5,761	6,026	5,612
7723 · Electric	29,276	29,673	22,793	30,940	31,262
Total 7720 · Utilities	38,817	37,018	30,586	39,243	38,856
			, -	, -	, -

Pacific Northwest Conference of the United Church of Christ Pilgrim Firs FY22 Budget

		FY 21	FY 21 Rev Budget -12		
<u>Pilgrim Firs P & L</u>	FY 22 Budget	Est/Actual	months	FY20 Actuals	FY19 Actuals
8000 · Administrative Expenses					
8100 · Office Operating Expenses					
8120 · Office Supplies	1,446	3,266	1,446	3,191	1,936
8130 · Telephone & Internet	8,581	9,403	8,087	9,625	8,351
8140 · Postage & Shipping	800	775	800	169	130
8160 · Copies Expense	0	0	0	0	0
Total 8100 · Office Operating Expense	10,827	13,444	10,333	12,985	10,417
8200 · Professional Fees					
8210 · Sabbatical Support	10,000	0	0	0	0
Total 8200 · Professional Fees	10,000	0	0	0	0
8500 · Other Operating Expenses		_			
8510 · Advertising & Promotion	0	0	0	0	689
8515 · Insurance (Property & Liab)	33,434	28,700	26,676	24,760	24,556
8525 · Licenses & Permits	1,532	1,215	1,532	1,744	1,198
8530 · Membershp Fees	300	1,008	300	779	0
8535 · Bank Charges & Payroll Fee	824	763	824	240	1,006
8540 · Sewer Tax	975	2,090	1,170	1,169	1,905
8590 Miscellaneous Expense	225	200	225	1,727	3,538
Total 8500 · Other Operating Expense	37,290	33,976	30,727	30,419	32,892
Total 8000 · Administrative Expenses	58,117	47,420	41,060	43,404	43,309
Total Expense	436,795	412,813	342,267	563,077	586,499
Net Ordinary Income excl. depreciation	(63,395)	(46,517)	(112,782)	77,659	34,521
Other Income/Expense					
Other Income					
9015 · From PentecostFund	0	100,000	100,000	0	0
9030 · From Other Funds (conf suppc	12,000	12,000	12,000	12,000	0
9530 · To Other Funds (Roof Deficit)	0	0	0	-12,158	(12,158)
9585 · To Other Funds (acct chg from	(12,000)	-12,000	-12,000	-12,000	0
9590 · To/From Internal Funds (Cap Ex Re	63,395	(53,483)	12,782	(65,501)	(22,363)
Total Other Income/Expense	63,395	46,517	112,782	(77,659)	(34,521)
Net Income excluding depreciation	(0)	0	0	(0)	0
Capital Expenditures					
Huckleberry roof/renovations	200,000				
Generators	14,000				
Electric Gator	10,000				
Screens	7,500				
Madson Lodge - portable room div	10,000				
Stone Sculpture				4,002	
Ice Maker				6,358	
2013 Nissan Rogue	·····			12,305	
South Lodge-heating systems, light	ung,showers			36,442	2 504
2002 Dodge Grand Caravan	244 500			F0 407	3,584
Total Capital Expenditures	241,500	0	0	59,107	3,584

Pacific Northwest Conference - United Church of Christ Profit & Loss - All Funds YTD FY 2021

		SPECIAL OFFERING						June-Feb.
P & L YTD thru Feb. 2021	MINISTRIES	FUNDS	FUNDS	FUNDS	PILGRIM FIRS	N SID SEN	ALL OTHER	2021
Income								
Summer Camp Programs							4 750	0
Retreats (UCC)						40.000	1,750	1,750
Retreats (Other Groups)					229,282	49,092		278,374
Sale of Goods/ Svcs	4 540				7 400	1,142		1,142
Other Income	1,516				7,106	6,663		15,285
Our Church's Wider Mission	335,479							335,479
Giving Tuesday	26,797				400.004	00.400		26,797
Camp Changing Lives	44 744	E0 070		200 400	102,824	99,429	** 225 990	202,253
Other Contributions	11,741	59,872		* 300,100	10,906	13,657	** 225,990	622,266
Fellowship Dues	20,991						44 905	20,991
PNC Program Fees	61,577		436,549	115,362			14,805 26,217	14,805 639,705
Investment Activity	-							-
Total Income	458,101	59,872	436,549	415,462	350,118	169,983	268,762	2,158,847
Expense				* Solidarity Grant= \$3	300,000		** Estate of Doris Wagg	oner=\$188,000
Staff Salaries	210,224				119,579	56,199		386,002
Staff Benefits	71,455				61,978	30,184		163,617
Travel & Misc Empl Costs	5,090				1,598	637	(2,000)	5,325
Camps/Programs/ Direct Costs					50,666	8,416	7,884	66,966
Leadership Support	6,088						351	6,439
OCWM/Special Offgs to Nat'l	93,948	43,095						137,043
Mission Support	6,000			247,800			46,070	299,870
Office Operating Expenses	14,475				10,967	5,404		30,846
Professional Fees	3,600							3,600
Repair & Maintenance	0				41,583	8,226		49,809
Utilities					28,573	15,475		44,048
Depr, Ins & Other Oper. Exp.	17,412	39		867	24,542	33,252	735	76,847
Total Expenses	428,292	43,134	0	248,667	339,486	157,793	53,040	1,270,412
Incr/(Decr) from Oper. Activity	29,809	16,738	436,549	166,795	10,632	12,190	215,722	888,435
Fund Transfers In/(Out)								
From Church Devel Fund	37,499			(37,499)				0
From Pentecost Fund	16,667		(16,667)					0
4% Draw	37,213		(73,330)	19,108	4,624	4,624	7,761	0
From Other Funds	(18,000)				9,000	9,000	0	0
Total Fund Transfer In	73,379	0	(89,997)	(18,391)	13,624	13,624	7,761	0
To Conf. Ministries								0
To Other Funds	18,000	(3,329)	(1,539)	3,329	(9,000)	(9,000)	1,539	0
To Camp Funds	10,000	(0,020)	(1,000)	0,020	(3,000)	(3,000)	1,000	ů 0
Total Fund Transfer Out	18,000	(3,329)	(1,539)	3,329	(9,000)	(9,000)	1,539	0
		(0,020)	(1,000)	0,020	(3,000)	(3,000)	1,000	•
Net Transfers In/ (Out)	91,379	(3,329)	(91,536)	(15,062)	4,624	4,624	9,300	0
Fund Balance Beginning FY	101,875	0	2,201,360	643,590	1,142,712	1,051,995	381,379	5,522,911
Incr/(Decr) from Oper. Activity	29,809	16,738	436,549	166,795	10,632	12,190	215,722	888,435
Net Transfers In/ (Out)	91,379	(3,329)	(91,536)	(15,062)	4,624	4,624	9,300	0
Fund Balance Ending	223,063	13,409	2,546,373	795,323	1,157,968	1,068,809	606,401	6,411,346

Pacific Northwest Conference - United Church of Christ Total Conference Balance Sheet

Balance Sheet- As of Feb 2021	As of May 31, 2019	As of May 31, 2020	As of Dec. 31, 2020	As of Jan. 31, 2021	As of Feb. 28, 2021
ASSETS					
Current Assets					
Checking/Savings	248,664	583,807	847,634	696,490	822,013
Accounts Receivable	31,950	4,539	1,119	1,119	37,801
Other Current Assets					
Prepaid Expenses	27,151	15,687	13,401	13,421	13,441
United Church Funds					
Pentecost Fund	687,539	656,394	776,769	776,201	742,721
Share in Tomorrow	613,571	623,603	737,964	737,424	722,203
General Reserves	257,807	194,862	64,776	64,502	200,543
Waggoner Fund		120,938	308,938	308,938	312,286
General Endowment	171,053	173,851	205,733	205,582	201,339
Church Development Funds	601,580	585,473	692,842	692,335	650,836
IAF Endowment Fund	162,749	165,423	195,759	195,616	191,597
IAF Quasi Endowment	129,832	131,566	158,154	158,138	155,342
Feather Memorial Endowment	5,003	5,286	6,256	6,251	6,334
Cannon Fund	92,655	97,903	115,858	115,773	115,843
Markham Fund	73,322	77,476	91,684	91,617	95,705
Make a Difference	249,605	263,745	312,113	311,884	316,012
Smith Children's Endowment	80,307	81,621	96,578	96,507	94,510
Seminarian Scholarships	4,849	5,124	6,063	6,059	6,872
Campership Funds	25,555	27,003	31,955	31,932	36,513
Total United Church Funds	3,155,427	3,210,268	3,801,442	3,798,759	3,848,656
Notes Receivable	41,150	40,900	40,150	40,150	40,100
Total Other Current Assets	3,223,728	3,266,855	3,854,993	3,852,330	3,902,197
Total Current Assets	3,504,342	3,855,201	4,703,746	4,549,939	4,762,011
Fixed Assets					
N-Sid-Sen Assets	956,228	982,900	995,779	995,779	995,779
Pilgrim Firs Assets	969,304	998,639	998,640	998,640	998,640
Conference Office Assets	9,675	5,375	5,375	5,375	5,375
Total Fixed Assets	1,935,207	1,986,914	1,999,794	1,999,794	1,999,794
TOTAL ASSETS	5,439,549	5,842,115	6,703,540	6,549,733	6,761,805
LIABILITIES & EQUITY					
Liabilities					
Current Liabilities					
Accounts Payable	70,629	39,747	73,895	18,190	35,138
Notes Payable - PPP Loan#1		113,257	113,257	113,257	113,257
Notes Payable - PPP Loan#2					127,984
Other Current Liabilities					
Payroll Liabilities	7,741	2,290	6,595	6,012	5,293
Def Inc, Accruals & Adv Deposits	27,661	164,496	70,996	70,191	69,371
Total Other Current Liabilities	35,402	166,786	77,591	76,203	74,664
Total Current Liabilities	106,031	319,790	264,743	207,650	351,043
Total Liabilities	106,031	319,790	264,743	207,650	351,043
Equity					
Perm Restricted Net Assets	730,258	693,516	693,516	693,516	693,516
Temp Restricted Net Assets	1,029,301	964,064	964,064	964,064	964,064
Invested in Fixed Assets	2,007,364	2,007,364	2,007,364	2,007,364	2,007,364
Unrestricted, Board Designated	130,710	232,690	232,690	232,690	232,690
Unrestricted Net Assets	1,650,404	1,435,885	1,624,692	1,624,692	1,624,692
Net Income	(214,519)	188,806	916,471	819,757	888,436
Total Equity	5,333,518	5,522,325	6,438,797	6,342,083	6,410,762
TOTAL LIABILITIES & EQUITY	5,439,549	5,842,115	6,703,540	6,549,733	6,761,805

	Net Asset (Fund) Balances									
Net Asset Fund Balances- thru Feb. 2021	Balance as of May 2019	Balance as of May 2020	Balance as of Dec. 2020	Balance as of Jan. 2021	Balance as of Feb. 2021					
Conference Ministries Funds										
Gen'l Operations Fund	1	1	28,197	6,786	59,997					
Conference Property (auto)	9,675	5,375	5,375	5,375	5,375					
Conf. Reserve funds										
Carryover Reserves	47,723	82,758	140,672	140,399	143,455					
Legal Fee Reserve	9,539	9,539	9,539	9,539	9,539					
Sabbatical Reserve	5,000	1,400	1,400	1,400	1,400					
Dividends from SIT-Conf Ofc	482	348	348	348	841					
Total Conf. Reserve Funds	67,118	94,045	151,959	151,686	155,235					
Total Conference Ministries Funds	76,794	99,421	185,531	163,847	220,607					
Special Offerings Funds										
Total Special Offerings Funds	1,364	138	-	9,914	13,548					
Investment Funds										
Endowments Principle	731,199	694,457	694,456	694,456	694,456					
Other Investments	- ,	,-	,	· · · / · · ·	,					
Cannon Endowment-Earnings	23,852	0	-	-	-					
Cannon Endowment-Spendable	32,061	97,903	114,318	114,234	115,497					
General Endowment-Earnings	90,618	93,415	125,297	125,147	120,903					
Make a Difference-Earnings	60,060	65,366	113,734	113,505	108,210					
Make a Diff-Spendable	68,321	77,155	77,155	77,155	86,578					
Smith Children's-Earnings	2,864	4,179	19,136	19,065	20,298					
Share in Tomorrow-Earnings	344,936	354,967	469,329	468,789	453,568					
IAF Endowment-Earnings	20,029	22,723	53,060	52,916	48,898					
IAF Quasi Endowment	129,831	131,566	158,154	158,138	155,342					
Pentecost Fund	687,539	656,395	760,103	759,534	739,388					
Total Other Investments	1,460,111	1,503,669	1,890,286	1,888,483	1,848,682					
Total Investment Funds	2,191,310	2,198,126	2,584,742	2,582,939	2,543,138					
CHURCH DEVELOPMENT										
Strengthen the Church-Local	19,325	20,915	21,716	21,716	21,716					
Church Development Projects	291,723	249,158	329,026	324,352	328,686					
Church Dvlpmnt Spokane Area	66,699	66,699	66,699	66,699	66,699					
Church Dvlpmnt Tacoma Area	61,454	61,454	61,454	61,454	61,454					
New Church Dvlpmnt Land	171,311	182,396	182,397	182,397	193,491					
New Church Dvlpmnt Ldrshp	58,287	62,968	62,968	62,968	67,652					
otal CHURCH DEVELOPMENT	668,799	643,590	724,260	719,586	739,698					
PILGRIM FIRS										
Camp Operations-PF	0	0	24,366	(13,828)	11,065					
Deering Grants	1,000	1,000	1,000	1,000	1,000					
Reserve for Cap.ProjPF	96,042	142,118	142,119	142,119	146,310					
Discretionary Fund-PF	900	900	900	900	900					
Roof Deficit	(16,214)	0	-	-	-					
Sub-total PILGRIM FIRS Operations	81,728	144,018	168,385	130,191	159,275					
Pilgrim Firs Property	969,304	998,640	998,639	998,639	998,639					
Total PILGRIM FIRS Fund	1,051,032	1,142,658	1,167,024	1,128,830	1,157,914					

Pacific Northwest Conference of the UCC Net Asset (Fund) Balances

Net Asset Fund Balances- thru Feb. 2021	Balance as of May 2019	Balance as of May 2020	Balance as of Dec. 2020	Balance as of Jan. 2021	Balance as of Feb. 2021
N SID SEN					
Camp Operations-NSS	19,051	19,051	47,249	36,509	31,474
Power Boat Maintenance	135	85	285	285	285
Deering Grants	616	208	208	208	208
Reserve for Cap.ProjNSS	112,488	48,725	35,845	35,845	40,036
Dividends from SIT-NSS	3,291	1	1	1	1
Transportation Fund	1,211	1,380	1,380	1,380	1,380
Sub-total N SID SEN Operations	136,792	69,450	84,968	74,228	73,384
N Sid Sen Property	956,228	982,695	995,574	995,574	995,574
Total N SID SEN Fund	1,093,020	1,052,145	1,080,542	1,069,802	1,068,958
OTHER FUNDS					
Solidarity Fund			72,297	72,297	52,297
Justice & Witness Min Fund			3,625	3,825	3,925
Boundary Training Fund	6,927	6,580	6,580	6,580	6,580
Members In Discernment Fund	5,366	4,171	6,485	4,081	4,171
Conf Min Emergency Fund	8,484	10,194	8,628	8,628	8,628
Environmen'I Justice-PF	5,399	5,399	5,399	5,399	5,399
Waggoner Fund	0	120,951	308,951	308,951	312,299
Communities of Practice	10,950	11,675	21,501	16,815	18,622
Insurance Assistance Fund	66,276	72,296	87,195	64,411	77,667
Global Ministries Funds	78,552	82,574	95,783	95,715	96,965
Annual Meeting Fund	8,039	5,669	7,669	7,669	7,669
Misc All Other Funds	61,207	66,740	72,586	72,794	72,677
OTAL Net Assets	5,333,519	5,522,327	6,438,798	6,342,083	6,410,762

Pacific Northwest Conference of the UCC Net Asset (Fund) Balances

Page 15